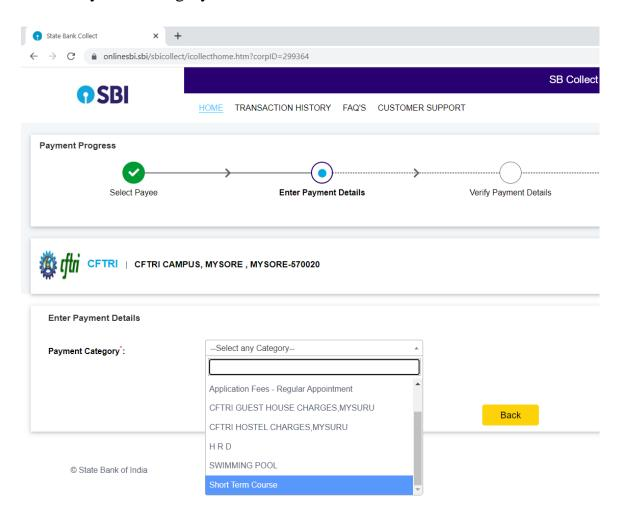
Payment instructions:

- 1. Link to SBI Collect URL: https://www.onlinesbi.sbi/sbicollect/icollecthome.htm?corpID=299364
- 2. Select Payment Category as: 'Short Term Course'



3. In the 'Choose category of payment', please select "SHORT TERM COURSE"

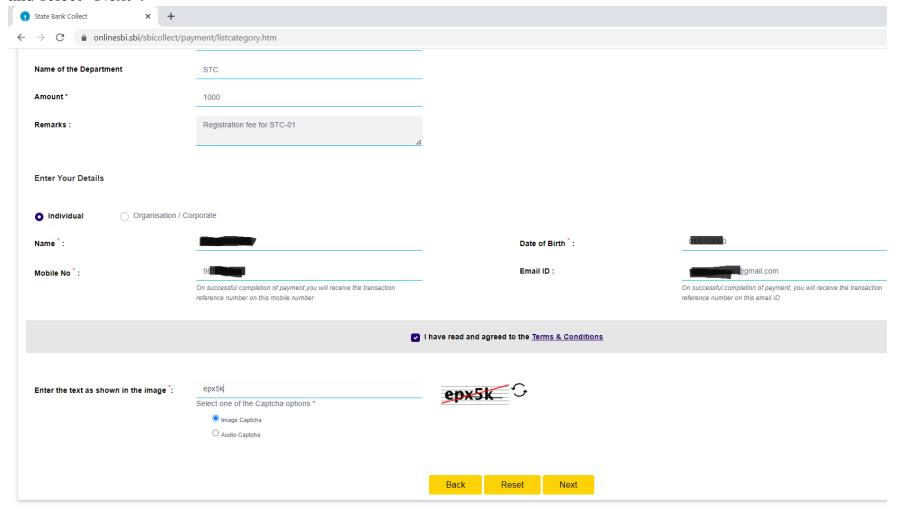
State Bank Collect			
\leftarrow \rightarrow C $^{\bullet}$ onlinesbi.sbi/sbicollect/p	ayment/listcategory.htm		
Payment Category :	Short Term Course *		
Chose category of payment *	SHORT TERM COURSE ▼		
Applicant Name *			
Address *			
Mobile No *			
Reference/Advt No/Course No *			
Email ID *			
Name of the Department			
Amount *			
Remarks :			
Enter Your Details			
Individual Organisation / C	Corporate		
Name *:		Date of Birth ::	[dd/mm/yyyy]
Mobile No *:		Email ID :	
	On successful completion of payment, you will receive the transaction reference number on this mobile number		On successful completion of payment, you will receive the transac reference number on this email ID
		I have read and agreed to the <u>Terms & Conditions</u>	

4. All other necessary details to be filled. Please note that the "Address" field should not have any special characters. (including: comma, dot, #, -, :).

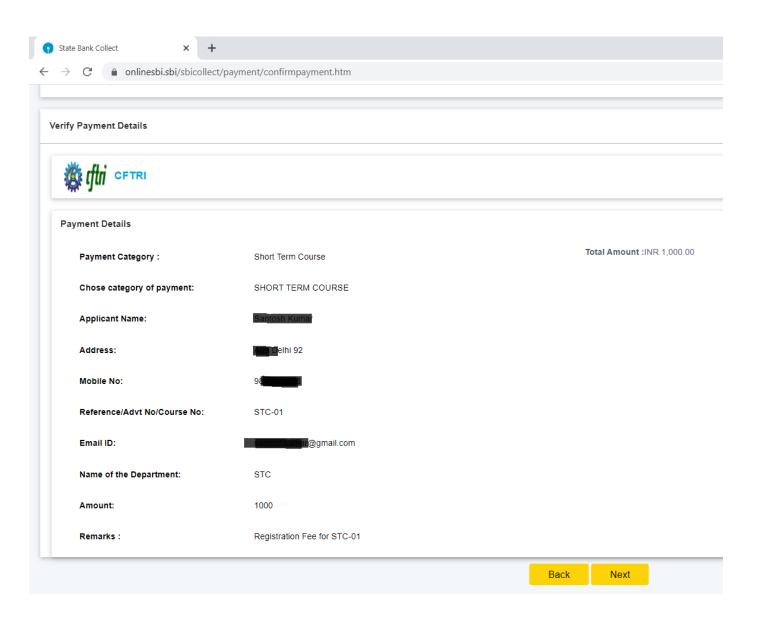
↑ State Bank Collect × +			
- > C • onlinesbi.sbi/sbicollect/	/payment/listcategory.htm		
Payment Category :	Short Term Course ▼		
Chose category of payment *	SHORT TERM COURSE *		
Applicant Name *	Santosh Kumar		
Address *	209 cura wanni kanya cara SE Delhi 92	Special Characters should be avoided in "Address" field	
Mobile No *	1	_	
Reference/Advt No/Course No *	STC-01	_	
Email ID *	sanloshkumar@gmail.com	_	
Name of the Department	STC	_	
Amount *	1000	_	
Remarks :	Registration fee for STC-01		
		<u>&</u>	
Enter Your Details			
Individual Organisation /	Corporate		
Name *:	Santosh Kumar	Date of Birth [*] :	11/01/24 100
Mobile No *:	98110 18 8	Email ID :	Sanjoshkumai @ghrail.com
	On successful completion of payment, you will receive the transaction reference number on this mobile number		On successful completion of payment, you will receive the transa reference number on this email ID
		I have read and agreed to the <u>Terms & Conditions</u>	

5. Please enter the 'course code' of the course you are interested to attend as "Reference/Advt.No/Course No." like STC-01 as mentioned in the above image/screenshot.

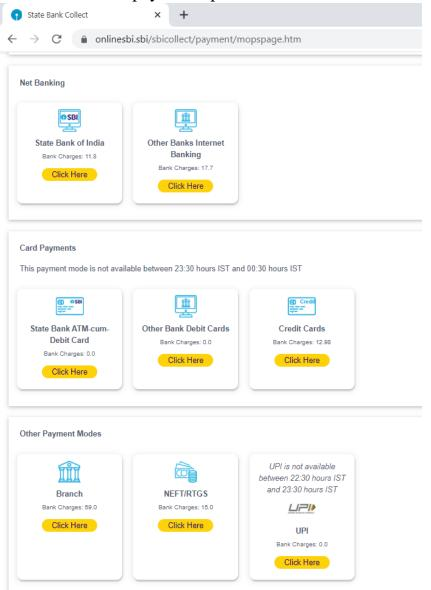
6. Please select "I have read and agreed to the Terms & Conditions" and "Enter the text as shown in the image (Captcha)" and select "Next".



7. Please verify the details and click the "Next" button again to select various payment options or 'Back" to modify in case of any correction.



8. There are various payment options available:



- 9. Choose your preferred payment option and pay the registration fee. You may also pay through SBI branches for which you have to generate the challan from this site and have to visit any SBI branch near your area for making the payment.
- 10.After successful online transaction, please note down the **SBCollect Reference Number** (generally starts with DU......). Please **download the e-receipt** generated after successful transaction which needs to be uploaded during the online registration for the program. If you are paying through branch, the challan will be signed & sealed by them. Please upload the scanned copy while online registration for the program.
- 11. Now the applicant has to fill the online registration form.
- 12.In the E-receipt if the transaction status is pending then candidate have to check the status of the transaction by clicking link of SBcollect (as mentioned in step:1) and choose the option "TRANSACTION HISTORY". The receipt can be downloaded through OTP option or after providing the necessary information like mobile number, date of birth etc. If the transaction is failed, then applicant may ensure that the amount has been returned to their account according to the payment option they have chosen. Also, they have to make fresh payment and upload the e-receipt to be considered for the skill development program.
- 13. CSIR-CFTRI prefers the applicants to pay the registration fee through SBCollect service of SBI. In case the applicant faces any issue in SBCollect, they may pay the fee through NEFT with the following information:

Name of beneficiary: DIRECTOR, CSIR-CFTRI, MYSORE

Account Number: 64018311818

Bank name: STATE BANK OF INDIA

Branch name: CFTRI BRANCH

IFSC Code: SBIN0040055

The applicant has to fill the reference as the corresponding **course code.** (e.g. STC-01).