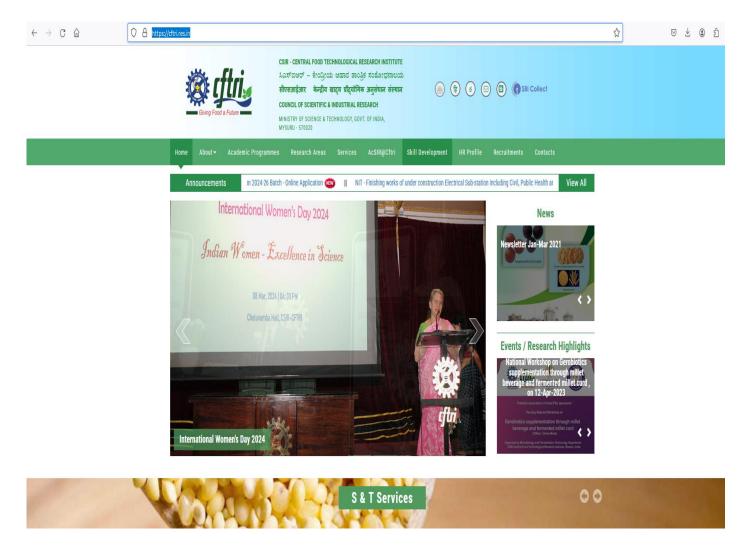
Steps to apply for Short term courses

- 1. Visit (https://cftri.res.in/)
- 2. Click on "Skill Development tab"



3. Schedule of short term courses for the financial year is available under "Schedule 2024 - 25"

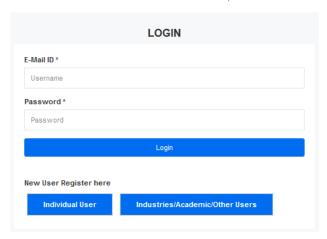


SHORT TERM TRAINING PROGRAMMES (The registration of each program/course will start three months prior to actual schedule of the course)

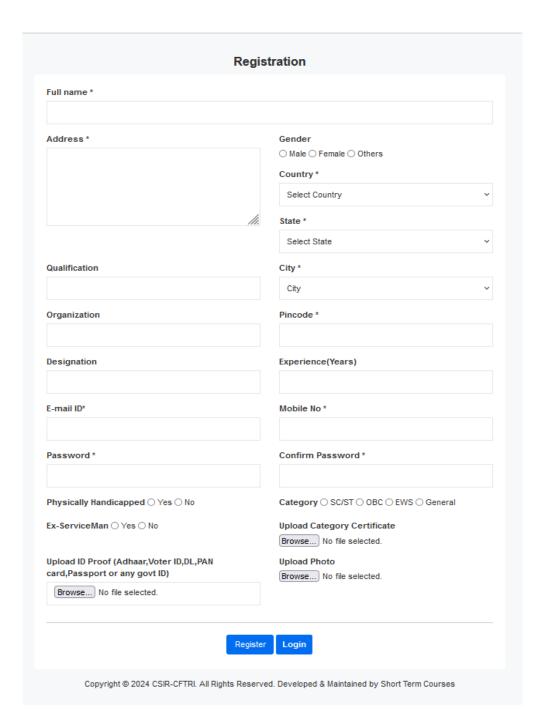
COURSE	TITLE OF THE COURSE	ALLOTED DATES
CODE		
STC - 01	Basics in Flour Milling and Quality Evaluation of Flour	13.05.2024 -17.05.2024 (05 days)
STC – 02	Cell Culture and molecular Biology Techniques	20.05.2024 – 22.05.2024 (03 days)
STC – 03	Fumigation Prophylaxis and Pest management techniques (Batch -1)	31.05.2024 – 14.06.2024 (15 days)
STC – 04	Application of Liquid chromatography - mass spectrometry (LC -MS) in (glyco) protein analysis	03.06.2024 - 05.06.2024 (03 days)
STC – 05	Strategies for probiotic dairy product development	19.06.2024 – 21.06.2024 (03 days)
STC – 06	Baking Science and Technology	24.06.2024 – 28.06.2024 (05 days)
STC – 07	Food Process Engineering and Recent Advances	24.06.2024 – 28.06.2024 (05 days)
STC -08	Basic Scientific Glass Blowing	01.07.2024 – 05.07.2024 (05 days)
STC - 09	Algal and Plant Biotechnology for Food applications	08.07.2024 -12.07.2024 (05 days)
STC – 10	Post-harvest Technologies for Fresh Fruits and Vegetables	22.07.2024 -02.08.2024 (10 days)
STC -11	Development of Pour Over Millet Beverage and Curd through Probiotic Bacteria	05.08.2024 – 09.08.2024 (05 days)
STC- 12	Applications of Electronic nose (e - nose) and electronic tongue (e - tongue) in product development	12.08.2024 – 14.08.2024 (03 days)
STC – 13	Quantitative mRNA and microRNA expression studies in mammalian cells	20.08.2024 - 23.08.2024 (04 days)
STC – 14	Advanced Technologies in Stored – Product Pest Management	02.09.2024 - 04.09.2024 (03 days)
STC – 15	Grain Process & Products for health & Wellness	09.09.2024– 13.09.2024 (05 days)
STC - 16	Chromatographic Techniques (GC, HPLC, UHPLC) and their analytical approaches in food analysis	09.09.2024
STC - 17	Extraction and Quality Assurance of Edible Fats & Oils	18.09.2024 – 20.09.2024 (03 days)
STC - 18 STC -19	Application of Liquid chromatography - mass spectrometry (LC -MS) in quantitation of food bioactives Essentials of Packaging Technology for Thermal Processing Applications in	23.09.2024 – 25.09.2024 (03 days) 23.10.2024 – 25.10.2024
	extension of Shelf Life and Food Safety	(03 days)
STC - 20	Fundamentals and applications of PCR and real time PCR Rodent Management Strategies at Storage Premises	11.11.2024 – 13.11.2024 (03 days) 19.11.2024 – 21.11.2024
STC - 22	Fumigation Prophylaxis and Pest management techniques (Batch -2)	(03 days) 22.11.2024 – 06.12.2024
STC - 23	Nutri-Cereal process and Products Technology	(15 days) 09.12.2024 – 13.12.2024
STC - 26	Spices and Flavours Current Trends in Processing, Formulations and Quality	(05 days) 16.12.2024 – 20.12.2024
STC - 24	Evaluation Sophisticated analytical instruments in food applications GC- MS, LC-	(05 days) 06.01.2025 – 10.01.2025
STC – 25	HRMSMS, FT-IR, NMR, E-Nose & E -tongue Integrated Solid Waste and Wastewater Management in the Food	(05 days) 06.01.2025 – 10.01.2025
	Industry	(05 days)
STC- 27	Fumigation Prophylaxis and Pest management techniques (Batch -3)	07.02.2025 – 21.02.2025 (15 days)

4. After viewing the Schedule, click on "Register tab"

*** User has to register themselves in the portal to view the details and apply
for their interested courses (It is and one-time activity).



5. Register yourself under "New User Register here" (If you are coming as an individual user) or else Register yourself under "Industries / Academic / Other Users" (Go to step no : 17)



6. Fill all the relevant information after that click on "Submit button"

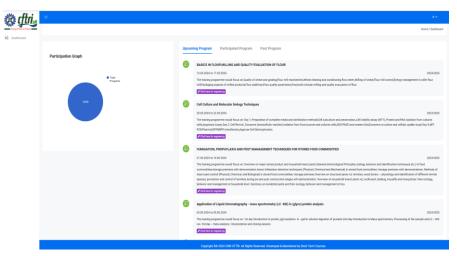
User registered successfully.

ОК

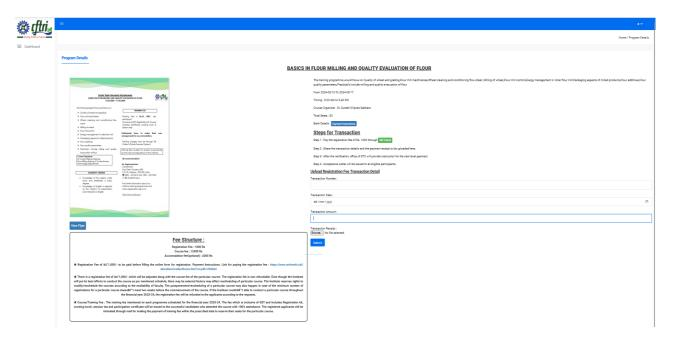
7. Once you click on "Ok button" It will automatically redirect it to "Login Page"

LOGIN				
E-Mail ID *				
Username				
Password *				
Password				
Login				
New User Register here				
Individual User	Industries/Academic/Other Users			

8. Using the registered "Email id" and "Password" click on "Login tab" (the dashboard displays upcoming three months' short term courses)



9. whichever course you are interested in "Click here for registering" tab



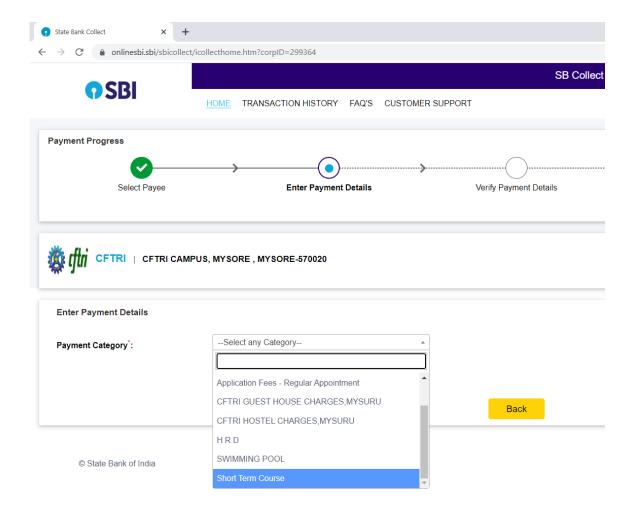
10. Click on "SBI Collect"

Steps for Transaction

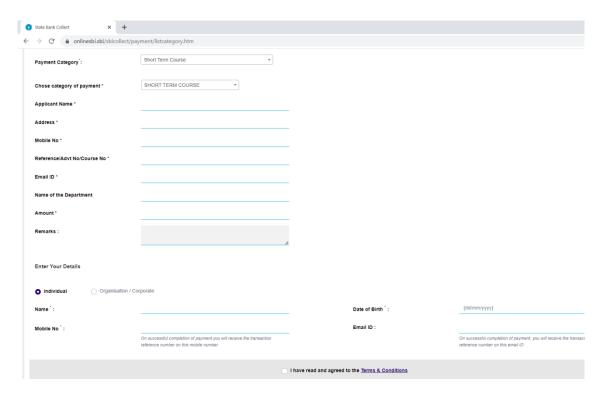
- Step 1 : Pay the registration fee of Rs. 1000 through SBI Collect
- Step 2: Share the transaction details and the payment receipt to be uploaded here.
- Step 3: After the verification, office of STC will provide instruction for the next level payment.
- Step 4: Acceptance Letter will be issued to all eligible participants.
- 11. Under Payment Category select "Short Term Courses"

Payment instructions:

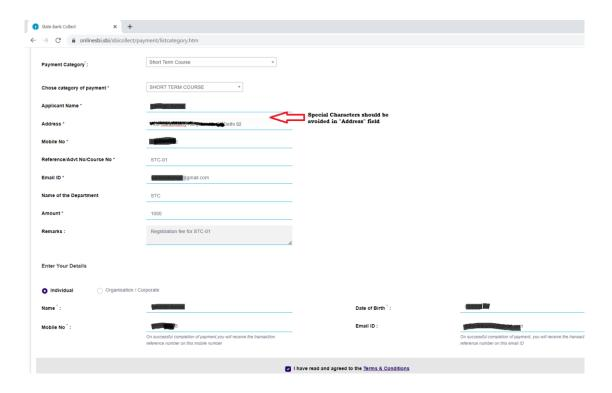
- A. Link to SBI Collect URL: https://www.onlinesbi.sbi/sbicollect/icollecthome.htm?corpID=299364
- B. Select Payment Category as: 'Short Term Course'



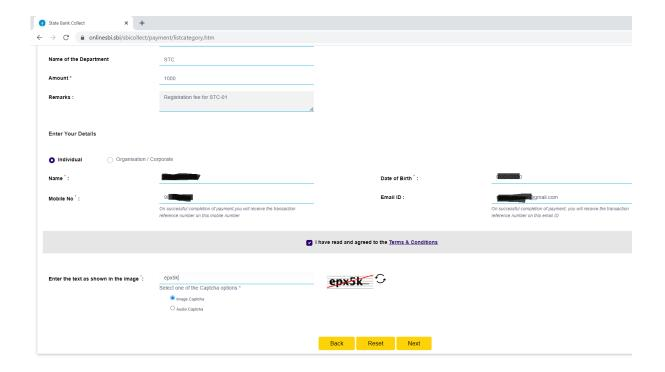
C. In the 'Choose category of payment', please select "SHORT TERM COURSE"



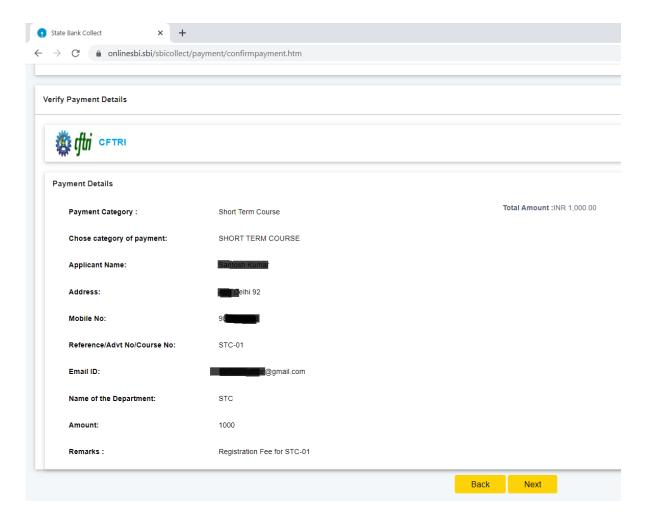
D. All other necessary details to be filled. Please note that the "Address" field should not have any special characters. (including: comma, dot, #, -, :).



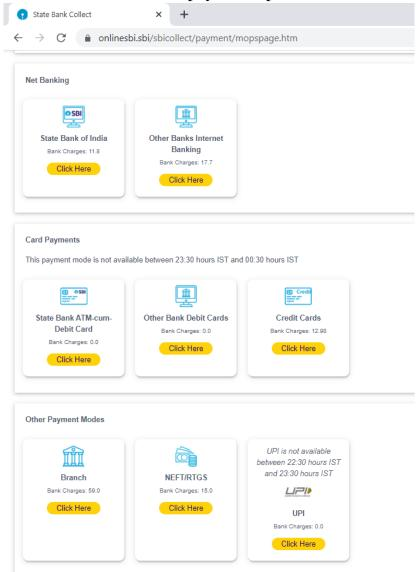
- E. Please enter the 'course code' of the course you are interested to attend as "Reference/Advt.No/Course No." like STC-01 as mentioned in the above image/screenshot.
- F. Please select "I have read and agreed to the Terms & Conditions" and "Enter the text as shown in the image (Captcha)" and select "Next".



G. Please verify the details and click the "Next" button again to select various payment options or 'Back" to modify in case of any correction.



H. There are various payment options available:



- I. Choose your preferred payment option and pay the registration fee. You may also pay through SBI branches for which you have to generate the challan from this site and have to visit any SBI branch near your area for making the payment.
- J. After successful online transaction, please note down the **SBCollect Reference Number** (generally starts with DU......). Please **download the ereceipt** generated after successful transaction which needs to be uploaded during the online registration for the program. If you are paying through branch, the challan will be signed & sealed by them. Please upload the scanned copy while online registration for the program.
- K. Now the applicant has to fill the online registration form.

- L. In the E-receipt if the transaction status is pending then candidate have to check the status of the transaction by clicking link of SBcollect (as mentioned in step:1) and choose the option "TRANSACTION HISTORY". The receipt can be downloaded through OTP option or after providing the necessary information like mobile number, date of birth etc. If the transaction is failed, then applicant may ensure that the amount has been returned to their account according to the payment option they have chosen. Also, they have to make fresh payment and upload the e-receipt to be considered for the skill development program.
- M. CSIR-CFTRI prefers the applicants to pay the registration fee through SBCollect service of SBI. In case the applicant faces any issue in SBCollect, they may pay the fee through NEFT with the following information:

Name of beneficiary: DIRECTOR, CSIR-CFTRI, MYSORE

Account Number: 64018311818

Bank name: STATE BANK OF INDIA

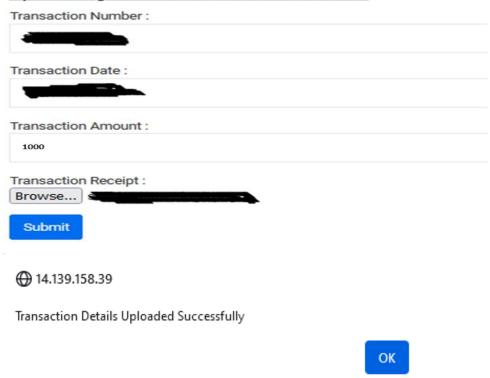
Branch name: CFTRI BRANCH

IFSC Code: SBIN0040055

The applicant has to fill the reference as the corresponding **course code.** (e.g. STC-01).

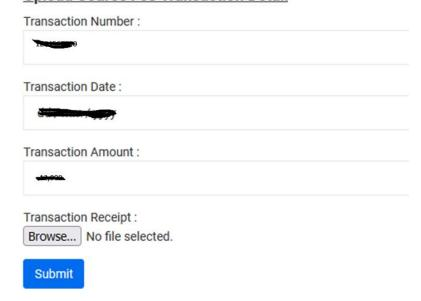
12. Kindly upload the transaction details here and "Submit" for admin verification.

Upload Registration Fee Transaction Detail



- 13. Kindly wait for your payment verification from the admin side. (It usually takes 3 to 4 working days). Kindly login with the registered email id and password after receiving email from (stc@cftri.res.in)
- 14. Kindly make the remaining course fee, and upload the transaction details and wait for the admin verification

Upload Course Fee Transaction Detail



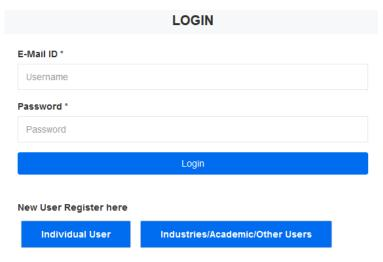
15. Accommodation is available on first-cum-first- served basis (hostel facility with non-AC rooms on twin-sharing basis).

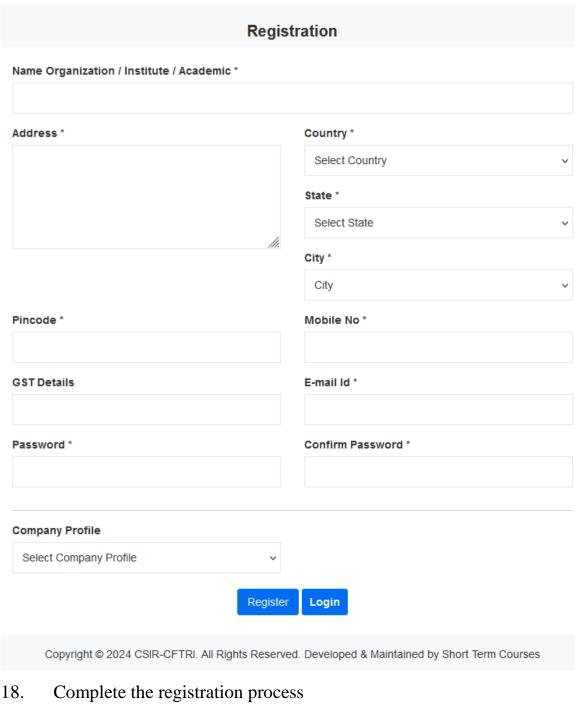
Note: Accommodation is optional

Upload Accomodation Fee Transaction Detail Transaction Number: Transaction Date: dd / mm / yyyy Transaction Amount: Transaction Receipt: Browse... No file selected.

16. After payment confirmation from admin side, an Acceptance letter will be sent to registered email id.

17. For Participants "Industries/ Academic/ other users"





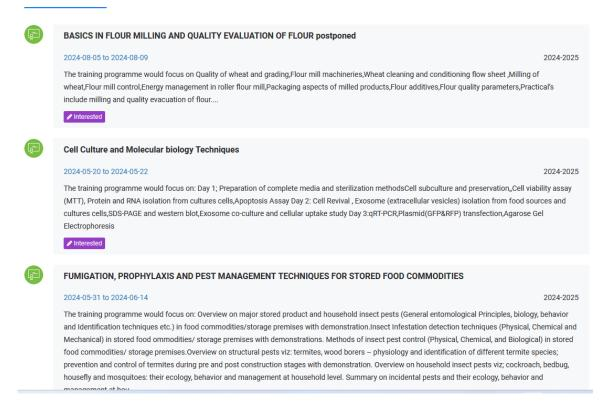


Using the registered "Email id" and "Password" click on "Login tab" 19.

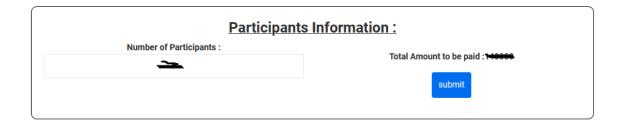


20. the dashboard displays upcoming three months' short term courses

Upcoming Program



- 21. whichever course you are interested in "Click here for registering" tab
- 22. Fill the relevant information



23. Send an email to (stc@cftri.res.in) for further communication